

Contents

HUD for Heads-Up	2
Structure of Pop-ups	5
Description of blocks in pop-up	5
Additional information about cbets and folds to raises	7
Statistics of Wins at Showdown (Pink Stats)	8
Ranges of actions	8
Pop-up ShowDown	
Revealing inclinations to folds on river bets	9
Badges	10
List of Pop-ups	
List of packages for Notecaddy	
	12



HUD for Heads-Up



(HUD: NC-PRO-HU)



Clarification: HUD NC-PRO-HU includes preflop stats of vsHero gameplay. NC-PRO-HU_Lite – without vsHero stats.

Common PreFlop Statistics:



18k – number of hands

-4,32 - Winrate (bb/100)

75 – VPIP

52 – PFR

35 - WTSD (Went to ShowDown)

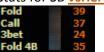
PreFlop statistics for positions SB and BB

PreFlop	SB		PreFlop	вв	
Fold	28	39	Open	79	71
Call	57	37	Fold 3B	39	14
3bet	15	24	4bet	8	28
Fold 4B	37	35	Fold 5B	40	33

PreFlop stats for SB

Fold 28 Call 57 3bet 15 Fold 4B 37

Stats for SB vsHero



http://NotecaddyProTools.com

Text.Notes – Automatic Notes Creation **vsHero**Pro.Tools – Professional packages for Notecaddy

e-mail:

<u>notes@notecaddyprotools.com</u> skype: Notecaddy.ProTools



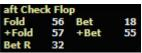
PFR IP				
Cbet	48	56	57	
Cbet/F	30	43	78	
F/Donk	38	24	48	
R/Donk	10	22	25	
aft Chec	k Flo	P		
Fold	56	Bet		18
+Fold	57	+Be	et	55
Bet R	32			
Cbet Fol	d (%	Pot)		
40-60%		33	46	100
CO TEN		17	38	80
60-75%				
75-100%		0	-	0

Clarification: +Fold and +Bet – plus means action on next street.

PostFlop Statistics of PFR:

Cbet	48	56	57
Cbet/F	30	43	78
F/Donk	38	24	48
R/Donk	10	22	25

Cbet 48/56/57 – continuation bets on Flop / Turn / River Cbet/F – Cbet fold – Fold to raise continuation bet F/Donk – Fold to Donk bet R/Donk – Raise Donk bet



Action of Preflop raiser after check Flop:

Fold 56 – Fold to bet on Turn after check on Flop (Check Flop / Fold Turn)

+ Fold 57 – Fold to bet on river after check on Flop and call bet on Turn (Check Flop / Call Turn / Fold River)

Bet R 32 – Bet on River after check on Flop and call bet on Turn (Check Flop / Call Turn / Bet River)

Bet 18 – Bet on Turn after check on Flop (Check Flop / Bet Turn)

+ Bet 55 – Bet on River after check on Flop and bet on Turn (Check Flop / Bet Turn / bet River)



Cbet Fold (%Pot) – Folds to continuation bets with using different bet sizes on Flop / Turn / River

40-60% – cbet fold 40-59,9% of pot **60-75%** – cbet fold 60-74,9% of pot **75-100%** – cbet fold 75-99,9% of pot



Aft Check – Action after check

Float – bet of caller after check of preflop raiser or bet vs Missed Cbet

Float 35 – bet of caller on Flop after missed cbet

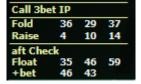
46 - bet of caller on Turn after missed cbet

(Call3bet IP: Call cbet Flop / bet Turn)

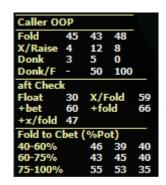
59 – bet of caller on River after missed cbet

(Call3bet IP: Call cbet Flop / Call cbet Turn / bet River)

+bet 46 – Bet on Turn after bet on Flop (Call3bet IP: Bet Flop / Bet Turn)
43 – Bet on River after bet on Turn (Call3bet IP: Call Flop / Bet Turn / Bet River)







PostFlop statistics of Caller:

Fold	45	43	48
X/Raise	4	12	8
Donk	3	5	0
Donk/F		50	100

Fold 45/43/48 - Folds to cbets on Flop / Turn / River

X/Raise - Check Raise

Donk/F - Donk Fold - Fold to raise Donk bet

aft Chec	k		
		X/Fold	
+bet	60	+fold	66
+x/fold	47		

Actions of Caller on turn after check of PreFlop Raiser on Flop:

Float 30 – Bet of Caller on Turn after missed cbet on Flop (Check Flop / Bet Turn)

+bet 60 – Bet on Caller on River after missed chet on Flop and bet on Turn

(Check Flop / Bet Turn / Bet River)

+x/fold 47 – check fold on River after missed cbet on Flop and bet of caller on Turn

(Check Flop / Bet Turn / Check-Fold River)

X/Fold 59 – Check-fold on turn after check on Flop (Fold to delayed cbet)

(Check Flop / Check-Fold Turn)

+ Fold 66 — Check-fold on River after call delayed chet on Turn (Check Flop / Call Turn / Check-Fold River)

Fold to Cbet	(%Po	ot)	
40-60%	46	39	40
60-75%	43	45	40
75-100%	55	53	35

Fold to Cbet (%Pot) – Fold on different sizes of continuation bets on Flop / Turn / River

40-60% – Fold to cbet 40-59,9% of pot **60-75%** – Fold to cbet 60-74,9% of pot **75-100%** – Fold to cbet 75-99,9% of pot

Bet&Win

Block of stats shows % of wins at Showdown with using different bet sizes on River

10-40% – Bet 10-39,9% of pot **40-60%** – Bet 40-59,9% of pot **60-75%** – Bet 60-74,9% of pot **75-100%** – Bet 75-99,9% of pot **100%+** – Bet more than 100% of pot

Some opponents bet little to be called and much to be laid down. Others bet much when bluffing and little for value.

Using block <u>Bet&Win</u> stats you can easier understand which bet sizes the opponent uses for bluffing and value.

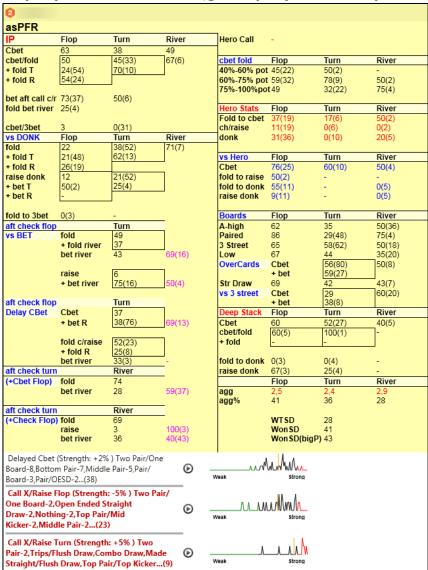
The lower the win at showdown percentage for a specific size, the more bluffs, and vice versa – the higher the win rate, the more often value bets are used.





Structure of Pop-ups

Pop-up «as PFR OOP» (gameplay of Preflop raiser)




Description of blocks in pop-up

#1 Action with ContinuationBet

IP	Flop	Turn	River
Cbet	63	38	49
cbet/fold	50	45(33)	67(6)
+ fold T	24(54)	70(10)	
+ fold R	54(24)		
bet aft call c/r fold bet river		50(6)	
cbet/3bet	3	0(31)	

Clarifications #1: Stats in "boxes" – so called paired stats, which "depend" from each other. Clarifications #2: Popups are read from top to down

e-mail:



cbet/fold = fold to raise cbet on Flop

- + fold T = fold to bet on Turn after raise on Flop
- + fold R = fold to bet on River after call raise on Flop and call bet on Turn

cbet/fold	50	45(33)	٦
+ fold T	24(54)	70(10)	
+ fold R	54(24)		

[45(33)] = fold to raise cbet on Turn

[70(10)] = fold to bet on River after call raise on Turn

bet aft call c/r 73(37) fold bet river 25(4)

bet aft call c/r = bet on Turn after call check-raise on Flop

Fold bet river = Fold on River after call check-raise on Flop and check-check on Turn

#2 Actions on Turn after check-check on Flop:

Delayed Cbet and actions vs bet of Caller

aft check flop		Turn
vs BET	fold	49
	+ fold river	37
	bet river	43
	raise	6
	+ bet river	75(16)
aft check flop		Turn
Delay CBet	Cbet	37
	+ bet R	38(76)
	fold c/raise	52(23)
	+ fold R	25(8)
	bet river	33(3)

aft check flop)	Turn
vs BET	fold	49
	+ fold river	37
	bet river	43

aft check Flop

fold = Fold on Turn

- + fold river = Fold to bet on River after call bet on Turn
- + bet river = Bet on River after call bet on Turn

aft check flop		Turn
Delay CBet	Cbet	37
	+ bet R	38(76)

aft check Flop

Cbet [37] = Cbet on Turn

+ bet R = bet on River after bet on Turn

5(16)

raise = Raise on Turn

+ bet river = bet on River after raise on Turn

#3 Action on River after cbet on Flop and check-check on Turn:

aft check turn		River
(+Cbet Flop)	fold	74
	bet river	28

aft check Turn

fold = Fold to bet on River after cbet on Flop and check-check on turn (Cbet – check – Fold)

bet river = Bet on River after cbet on Flop and checkcheck on Turn (Cbet - check - Cbet)

http://NotecaddyProTools.com

Text.Notes – Automatic Notes Creation **vsHero**Pro.Tools – Professional packages for Notecaddy

e-mail·

notes@notecaddyprotools.com skype: Notecaddy.ProTools



Additional information about cbets and folds to raises

cbet fold Flop	Turn	River
40%-60% pot 45(22)	50(2)	-
60%-75% pot 59(32)	78(9)	50(2)
75%-100%pot 49	32(22)	75(4)

Hero Stats	Flop	Turn	River
Fold to cbet	37(19)	17(6)	50(2)
ch/raise	11(19)	0(6)	0(2)
donk	31(36)	0(10)	20(5)
vs Hero	Flop	Turn	River
Cbet	76(25)	60(10)	50(4)
fold to raise	50(2)	-	-
fold to donk	55(11)	-	0(5)
raise donk	9(11)		0(5)

cbet fold

40% -60% = Fold to raise Cbet Flop/Turn/River

HeroStats

Fold Cbet = Fold to cbet HERO Flop/Turn/River

Clarification: Red stats how you play against this opponent

vsHERO

Cbet = Cbet <u>vsHERO</u> Flop/Turn/River

Clarification: All blue stats are vsHERO

Boards	Flop	Turn	River
A-high	62	35	50(36)
Paired	86	29(48)	75(4)
3 Street	65	58(62)	50(18)
Low	67	44	35(20)
OverCards	Cbet	56(80)	50(8)
	+ bet	59(27)	
Str Draw	69	42	43(7)
vs 3 street	Cbet	29	60(20)
	+ bet	38(8)	

Boards

Statistics of cbet on different board texture:

OverCards

Cbet = Cbet in overcards Turn/River (Flop T-high)

+ bet = bet on River after cbet on Turn

vs 3 street

Cbet = Cbet in 3 street Turn/River (Flop street draw)

+ bet = bet on River after cbet on Turn

Deep Stack	Flop	Turn	River
Cbet	60	52(27)	40(5)
cbet/fold	60(5)	100(1)	-
+ fold	-	-	

Deep Stack

Statistics of action in Deep Stack size 180bb vs 180bb

	WTSD WonSD WonSD(b	27 60 ig P) 61	
	Flop	Turn	River
raise wsd	67 (43)	68 (22)	77 (43)
c/raise wsd	77 (30)	59 (17)	64 (11)

raise wsd = %Wins at Showdown when was raise
Flop/Turn/River

c/raise wsd = % Wins at Showdown when was chech/raise

Flop/Turn/River

Clarification: This block of stats are in pop-up of Caller



Statistics of Wins at Showdown (Pink Stats)

aft check flop		Turn	
vs BET	fold	49	
	+ fold river	37	
	bet river	43	69(16)
	raise	6	1
	+ bet river	75(16)	50(4)

Pink stats - % win at showdown or % successful value bets (Bet and Win at Showdown)

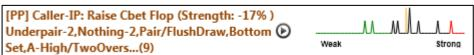
Clarification:

Some opponents bet little to be called and much to be laid down. Others bet much when bluffing and little for value.

Using pink stats in pop-up you can easier understand which bet sizes the opponent uses for bluffing and value.

The lower the win at showdown percentage for a specific size, the more bluffs, and vice versa – the higher the win rate, the more often value bets are used.

Ranges of actions

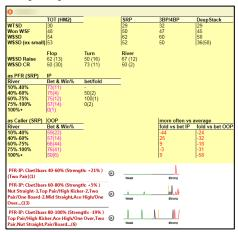


Caller in position: Range of raise cbet on Flop

<u>Strenght: -17%</u> = Strength of raise on flop versus average of player pool strength. Clarifications: This indicator allows to detect opponents which may raise weak hands in IN and OUT of position.



Pop-up ShowDown



(Pop-up Showdown)

as PFR (SRP)	IP
River	Bet & Win%
10%-40%	73(11)

as PFR (SRP) IP: preflop raiser in single raised pot in position

10%-40%: bet on river from 10% to 40% of pot

71%: share of situations where preflop raiser betted from 10% to 40% of pot and won

Revealing inclinations to folds on river bets

Red stats – folds on river at various bet sizes as compared to average figures on your limit.

Opponents may react more trustfully to bets of specific sizes. I.e. the opponent may call high bets more often in presumption that his rival bluffs "all along", or fold low bets suspecting the rival wants to value-bet bit-by-bit.

This block of stats allows to accurately choose bets for bluffing and value-betting to make your opponent call more often when you need it and lay down when you are bluffing.

verage
fold vs bet OOP
-24
-32
-18
-31
-58

<u>More often vs average fold vs bet:</u> Stats highlighted with red shows how much more often than average the opponent folds vs bets of specific sizes.

Explanation:

-44% - caller out of position folds vs bet 44% <u>less often</u> for bets 10%-40% of pot 25% - caller in position folds vs bet 25% <u>more often</u> for bets 40%-60% of pot Plus – he folds, Minus – he does not fold.

For <u>bluffs</u>: choose the bet size with <u>positive</u> stat (25%)
For value bet: choose the bet size with negative stat (-44%)



Badges

Group of badges that show number of leaks/exploits on postflop for Preflop raiser(PFR), Caller IP/OOP and for 3bet pots:

- Number of leaks/exploits of preflop raiser in position (PFR IP)
- Number of leaks/exploits of preflop raiser out of position (PFR OOP)

- Number of leaks/exploits of preflop raise in position (Caller IP)
- Number of leaks/exploits of preflop raise out of position (Caller OOP)

- Badges for 3bet pots

Group of badges for classification of opponents by aggression and a profit on postflop:

- PFR/Preflop raiser: High aggression and High Profit

🏂 - PFR/Preflop raiser: High aggression and Low Profit

- PFR/Preflop raiser: Low aggression and Low Profit

- Caller: High Profit
- Caller: Low Profit

🌜 🚄 📴 🤬 🚅 - Badges for 3bet pots

This group of two badges will help you with table selection and you will see weak players(regulars) against which you win

S High Profit of Hero vs Opponent

Minus Profit of Hero vs Opponent

(badges will show when profit of Hero against this opponent is low or bigger on 15% of average value)

e-mail:



List of Pop-ups

All pop-ups are in 3 colors: Bright/Dark/Grey

Bright/Yellow













Dark















Showdown





Grey

2hot

Total		4700		10	Austria.	Ģ.	7
-	5			Part of	£23	127	
				1 141		322	
				100	6	300	
	Ē			# (M) Tel		in.	-
	74	1/4	100		ARRE	100	
	2	705	100	36.085	-	14	- 14
	EE.						
				print.			
				1000			
-	63	.7%		100 for	100	100	~
-	1777	227	6		in.		





Caller

Mary Park	Ten o
	107 T 1
11-11-1	Billion Decision
1	20
1000 Z 65 1	ELIR
ones have	F-5- E R
	2 5 5 7
	5 7 7 7
	made in the

0			
IMP/POT PostFloo IP		Limp	0
vsčet	Floo	Turn	Rover
old vs Bet			
laise			
oft Check			
Set			
fold to c/raise	-	-	- I
+ fold	-	-	
MP/POT	1		
PostFlop GOI	Flop	Turn	Diver
let.	27(15)	0(3)	
old to raise	-	-	٦.
		-	
fold of Check			
	100(3)		

PFR

*	~	90	490	per tal		
TE.	20.	JE.	100	P. Ser	100	1
	77	7		10/0-5	7	-34
goc.	-	ş:	10	-		
101	8	Post.		E CO		-
100	100-	1		per site		
500	100 m	Ü		100	1	1111
	100	fee.	34	53m E	1	-5
Non-Ten	791	ř	34	March .	-90	-59
	542			- III	123	r,
*26.0		*		parameter.	-30	-5
SESS	1	7		B. 17	i	

PreFlop

56 and 60				
			100	
PARK Street	\$900			
THE SALE	Sept Sept	500 000	Gel Steel	No.
6.0m/ss				
on Stand St	E held	with the same of t	Date State	w
Stat.	500			
A HORSE	505.04	SON	34	50.56
ADDR.		_	_	300
Design Co.	19055			
	par .		10	
Del Stud	Die.	Coll disk	2000	

Showdown



Winrate



List of packages for Notecaddy









Pro.Tools

Professional collection of definitions/stats and pop-ups.

(HUDs: 6-9max/Heads-Up)

This add-on to Notecaddy allows to better know and understand opponents with whom you play, and will improve your strategy by bringing it to a new level.

Pro.Tools Heads-Up

HUDs and collection of popups with advanced statistics for Heads-Up gameplay.

Packages includes two HUDs: Compact and Detailed completed with statistics vsHero and actions with different betsizing preflop raiser and caller.

Pro.Tools Omaha

Collection of stats and pop-ups for playing PLO/PLO8.

(HUDs: 6-9max/Heads-Up)

Collection of definitions for Notecaddy adapted for OMAHA games allowing for preflop/postflop bet sizes and actions on different board textures.

Pro.Tools Heads-Up Omaha

HUDs and collection of popups with advanced statistics for Heads-Up PLO/PLO8.

Packages includes two HUDs: Compact and Detailed completed with statistics vsHero and actions with different betsizing preflop raiser and caller.

ProTools SNG/MTT

Collection of stats and pop-ups for SNG/MTT tournaments

(HUDs: 6-9max/Heads-Up/3max)

Collection of Notecaddy definitions adapted for tournament games allowing for preflop/postflop stacks and bet sizes

ProTools Spin&GO / HU SNG

HUD for Spin&GO and HU SNG tournaments, pop-ups with advanced statistics.

Package is designed taking into account specifics and features of Spin&GO and HU SNG tournaments







Collection of stats and pop-ups for playing on CAP tables.

Collection of Notecaddy definitions adapted for playing on CAP allowing for preflop/postflop bet sizes and actions on different board textures.



Pro.Tools Lite


Collection of stats and pop-ups.

This collection has been designed for beginners. It allows to quickly get accustomed to new extra statistics. High-quality and convenient pop-ups allow to play better versus your opponents.



Notecaddy Text.Notes for cash games

Automated creation of text notes vsHERO



Notecaddy Text.Notes for Tourneys

Automated creation of text notes vsHERO

A new opportunity allowing to automatically create notes on opponents you play with, in English or other languages.

Contacts

http://www.notecaddyprotools.com

Skype: Notecaddy.ProTools

E-mail: notes@notecaddyprotools.com