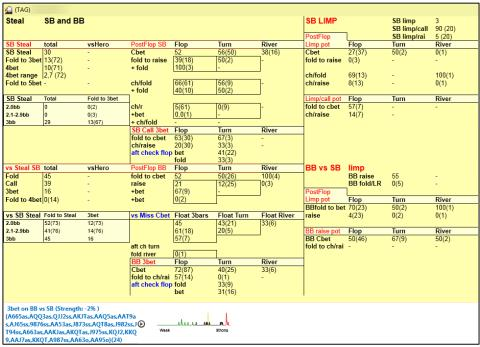


# Structure of popups

# Popup "Steal SB and BB"



## Description of **blocks** in popup:

#### **#1 Preflop and Postflop of SB**

SB Steal	total	vsHero	PostFlop SB	Flop	Turn	River
SB Steal	30	-	Cbet	52	56(50)	38(16)
Fold to 3bet	13(72)	-	fold to raise	39(18)	50(2)	-
4bet	10(71)	-	+ fold	100(3)	-	
4bet range	2,7 (72)					
Fold to 5bet	-	-	ch/fold	66(61)	56(9)	-
			+ fold	40(10)	50(2)	
SB Steal	Total	Fold to 3bet	]			
2.0bb	0	0(2)	ch/r	5(61)	0(9)	-
2.1-2.9bb	0	0(3)	+bet	0,0(1)	- ` `	
3bb	29	13(67)	+ ch/fold	-	-	
			SB Call 3bet	Flop	Turn	River
			fold to cbet	63(30)	67(3)	-
			ch/raise	20(30)	33(3)	-
			aft check flop	bet	41(22)	
				fold	33(3)	

#### Preflop stats of SB

SB Steal	total	vsHero
SB Steal	49%	67%(3)
Fold to 3bet	65%(89)	- ''
4bet	30%(88)	-
4bet range	12,8	
_		
Fold to 5bet	-	-

#### Clarifications:

All blue stats in popups are vsHERO

#### Postflop stats of SB

PostFlop SB	Flop	Turn	River
Cbet	52	56(50)	38(16)
fold to raise	39(18)	50(2)	- '
+ fold	100(3)	-	
ch/fold	66(61)	56(9)	-
+ fold	40(10)	50(2)	
			<del></del>
ch/r	5(61)	0(9)	-
+bet	0,0(1)	- ` ′	
+ ch/fold	-	-	

Clarifications #1: Stats in "boxes" – so called paired stats, which "depend" from each other.

e-mail: notes@notecaddyprotools.com

skype: Notecaddy.ProTools

Clarifications #2: Popups are read from top to down

# **Notecaddy Pro.Tools**

## **Professional package of stats and popups**



ch/r	8%(37)
+bet	0%(2)
+ ch/fold	0%(1)

**c/r** = check-raise on Flop

- + bet = bet on Turn after check raise on Flop
- + ch/fold = check-fold on Turn after check-raise on Flop

SB Steal	Total	Fold to 3bet
2.0bb	0	0(2)
2.1-2.9bb	0	0(3)
3bb	29	13(67)

#### Clarifications:

2.0bb - OpenRaise from 2 to 2.09 big blinds

2.1-2.9bb - OpenRaise from 2.0 to 2.99 big blinds

3.0bb - OpenRaise 3 big blinds

#### #2 Preflop and Postflop of BB

vs Steal SB	total	vsHero	PostFlop BB	Flop	Turn	River
Fold	45	-	fold to cbet	52	50(26)	100(4)
Call	39	-	raise	21	12(25)	0(3)
3bet	16	-	+bet	67(9)	- ' '	
Fold to 4bet	0(14)	-	+bet	0(2)		•
					•	
vs SB Steal	Fold to Steal	3bet 1	vsMissed Cbet	Float 3bars	Float Turn	Float River
2.0bb	52(73)	12(73)		45	43(21)	33(6)
2.1-2.9bb	41(76)	14(76)		61(18)	20(5)	
3bb	45	16		57(7)		•
			aft ch turn			
			fold river	0(1)		
			BB 3bet	Flop	Turn	River
			Cbet	72(87)	40(25)	33(6)
			fold to ch/rai		0(1)	-
			aft check flop	fold	33(9)	
				bet	31(16)	

#### Preflop stats of BB

vs Steal SB	total	vsHero
Fold	55%	0 (1)
Call	23%	0 (1)
3bet	21%	100(1)
Fold to 4bet	50%(30)	-

#### Postflop stats of BB

Postnop st	ats 01 DD		
PostFlop BB	Flop	Turn	River
fold to cbet	52	50(26)	100(4)
raise	21	12(25)	0(3)
+bet	67(9)	-	
+bet	0(2)		
vsMissed Cbet	Float 3bars	Float Turn	Float River
	45	43(21)	33(6)
	61(18)	20(5)	
	57(7)		•
aft ch turn			
fold river	0(1)		
BB 3bet	Flop	Turn	River
Cbet	72(87)	40(25)	33(6)
fold to ch/rai		0(1)	-
aft check flop	fold	33(9)	
	bet	31(16)	

raise	21
+bet	67(9)
+bet	0(2)

raise: raise on Flop

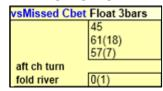
+ bet: bet on Turn after raise on Flop

+ bet: bet on River after raise on Flop and bet on Turn

skype: Notecaddy.ProTools

e-mail: notes@notecaddyprotools.com





#### Clarifications:

Float = bet of a caller after check of Preflop raiser

#### vs Missed Cbet

(action of BB after missed Continuation bet)

#### **Bet on Flop**


- + bet on Turn
- + bet on River



#### BB vsSB:

Fold on river after bet on Flop and check on Turn

### Popup of BLINDS vs BTN



ch/raise	9%(56)
+ bet	0%(2)
+ ch/fold	50%(2)

 $\mathbf{c/r}$  = check raise on Flop

- + bet = bet on <u>Turn</u> after check-raise on Flop
- + ch/fold = check-fold on <u>Turn</u> after check-raise on Flop

BL vs BTN	Flop
fold to cbet	54%(56)
A-high K-high Q-high	63%(16) 30%(10) 55%(11)
low	73%(11)

# Fold to cbet "Total" and on Specific Boards: Ace-high, King-high, Queen-high, low floor

oft abook Turn	Divor
aft check Turn	River

aft check Turn	River
bet	86%(7)
fold	0%(1)

Actions of Blinds on River after call cbet on Flop and check of BTN on Turn.

aft check flop	Turn
float	40%(40)
+ bet	50%(6)
+ ch/fold	-

Actions of Blinds on Turn after check BTN on Flop.

Clarifications: Float = bet of a caller after check of preflop raiser.

float: bet on Turn after check-check on Flop

- + bet: bet on River after bet on Turn
- + ch/fold: check fold on River after bet on Turn

http://NotecaddyProTools.com



### Pop-up Showdown

🔬 (TAG)					
WTSD	26				
Won WSF	42				
W\$SD	54				
W\$SD (ex small)	56				
	-	_	ъ.		
	Flop	Turn	River		
W\$SD Raise	59	53 (40)	80 (5)		
W\$SD CR	61 (99)	66 (29)	63 (8)		
DED (CDD)	ID.		000		
as PFR (SRP)	IP		OOP		-
River	Bet & Win%	bet/fold	Bet & Win%	bet/fold	
10%-40%	-	-	0(1)	-	
40%-75%	74(19)	67(3)	77(22)	100(6)	
75%-90%	86(21)	100(1)	92(24)	0(1)	
90%-100%	100(3)	-	100(1)	-	
as Caller (SRP)	lin	OOP		more often	
			_		vs average
River	Bet & Win%	Bet & Win%		fold vs bet IP	fold vs bet OOP
10%-40%	-	-		53	12
40%-75%	57(7)	68(28)		16	14
75%-90%	100(23)	82(28)		36	17
90%-100%	-	50(2)		12	-42

Statistics in pop-up allows to reveal betsize of value bets and predispositions to folds in case of certain betsize.

#### **Detections of value bets betsizing**

as PFR (SRP)	IP
River	Bet & Win%
10%-40%	50%

**as PFR (SRP) IP:** preflop raise in singe raised pots In position **10%-40%:** bet size in river from 10% to 39.9% of pot

**50%:** percent of situation when preflop raiser bet from 10% to 40% of pot and win.

Clarifications: **Bet & Win**% situation in which preflop raise or caller made bet with a certain size and there are no raises on flop, turn and river

#### Detections of predispositions to folds

more often	vs average
fold vs bet IP	fold vs bet OOP
18%	24%
0%	-42%
-12%	-9%
-14%	-21%
-	20%

**More often vs average fold vs bet:** Stats selected with red color show how more often than on the average the opponent hangs in folds on rates of the appropriate sizes.

e-mail: notes@notecaddyprotools.com

skype: Notecaddy.ProTools

Clarifications: Plus – fold, Minus – don't fold.

18% - caller in position on 18% more often fold to bet 10%-40% of pot


-42% - caller out of position on 42% less often fold to bet 40%-60% of pot



e-mail: notes@notecaddyprotools.com

skype: Notecaddy.ProTools

## Ranges of actions:



Range of callopen on BB vsBTN

<u>Strength: +8%</u> = Strength of callopen in this position versus average of player pool strength.

Clarifications: This indicator allows to detect opponents which may call strong hands IN and OUT of position.

### **Gameplay statistics of opponents:**

All actions in popups are heads up playing (1to1), except some blocks that only for multiway pots.

, 10			
MultiWay	Flop	Turn	River
fold Cbet	63%	33%(9)	25%(4)
raise cbet	15%(94)	11%(9)	0%(3)
float	39%(54)	86%(7)	100%(1)
+ bet T	80%(5)	60%(5)	

### **Additional information:**

<u>Difference</u> of postflop statistics: 1to1(HU), miltipots and total stats in HM2:

Notecaddy Pro. Tools: Game statistics of Caller In Position

as Caller			
IP	Flop	Turn	River
fold Cbet	30%(44)	53%(15)	100%(1)

MultiWay	Flop	Turn	River	
fold Cbet	61%(33)	100%(3)	-	

**HM2**: Total game statistics of Caller In Position

_			
TOTAL	Flop	Turn	River
fold Cbet	50	62 (21)	100(1)

Clarifications: Statistics on one opponent



e-mail: notes@notecaddyprotools.com

skype: Notecaddy.ProTools

## **HUD Description:**



1st raise EP 1st raise MP 1st raise CO 1st raise BTN

4bet / fold to raise flop / agg river

VPIP / PFR / 3bet/ fold 3bet IP/ fold 3bet OOP/ cbet IP / cbet OOP / float flop / fold cbet IP / fold cbet OOP / fold cbet 3betpot WTSD / fold BB to steal SB / fold blinds to steal BTN / hands / winrate

Clarifications: fold blinds to steal BTN – fold vs steal on BTN when opponent is in position SB and BB. Your steal from BTN can be wider, if both opponents on SB and BB have this index more than 75%.